Aritco 7000 our bestselling platform lift

Aritco 7000


The lift is designed to meet all requirements for quality, safety and service life. It is a perfect fit for tough and demanding environments such as schools, shops and residential buildings.

Several advantages offered by Aritco 7000:

- Design, sizes and options tailored for public environments
- 'A' rated energy consumption according to VDI470
- 95% recyclable materials
- Environmental classification by the Swedish Sunda Hus organization
- Patented screw/nut technology (no oil that can leak)
- The lowest maintenance and operating costs on the market

For more information please visit aritcoplatformlifts.com/7000







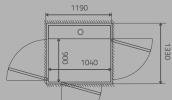
Aritco 7000



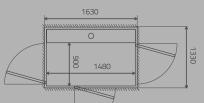
GLASS 4 different glass types to choose from



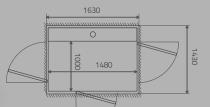




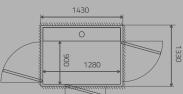
Size: 900 × 1040 mm Rated load: 250 kg / 2 pers. Wheelchair: -



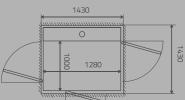
Size: 900 x 1480 mm Rated load: 410, 500 kg / 5, 6 pers. Wheelchair: A or B with attendent*



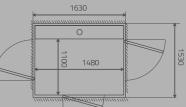
Size: 1000 x 1480 mm Rated load: 410, 500 kg / 5, 6 pers. Wheelchair: A or B with attendent*



Size: 900 x 1280 mm Rated load:-410 kg / 5 pers. Wheelchair: Lone user or type A*



Size: 1000 x 1280 mm Rated load: 410 kg / 5 pers. Wheelchair: Lone user or type A*



Size: 1100 x 1480 mm Rated load: 410, 500 kg / 5, 6 pers. Wheelchair: A or B with attendent, adjacent entry*







Size: 1000 x 1980 mm Rated load: 500 kg / 6 pers. Wheelchair: A or B with attendent*

1730 0 1580 5ize: 1100 × 1580 mm

Size: 1100 x 1580 mm Rated load: 500 kg / 6 pers. Wheelchair: A or B with attendent, adjacent entry*

Product summarv

